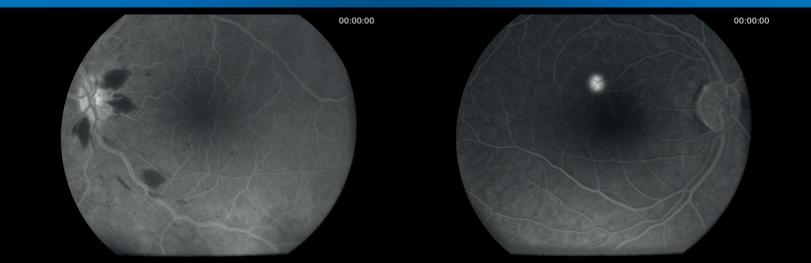


Smartscope FA New innovation in Fluorescein Angiography



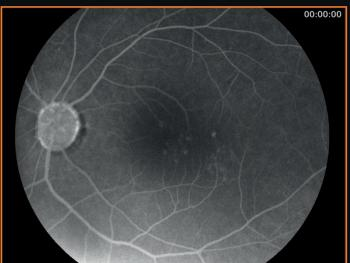


Key benefits

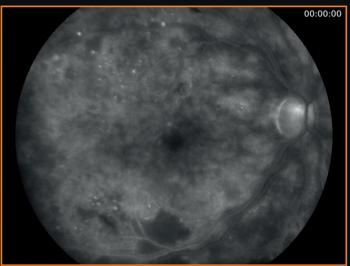
- High quality fundus Fluorescein Angiograms
- Combination of Slit Lamp and hand-held mode. Slit Lamp adapter for any Slit Lamp with patient head rest
- 9 internal fixation targets for peripheral imaging (total FOV 70 * 52 degrees)
- WiFi for easy image transfer to any PC, laptop, tablet or mobile device
- · Timer display for effective data recording
- Detailed visualization of filling and non filling during the early and late phases of angiogram
- Portrayal of the contrast fluid's entire passage during the arterial/venal phase
- Outstanding value for the price

SMARTSC@PE^{PRO}









Technical specifications

Photographic Mode Fluorescein Angiography
Field of View 40 degrees
Focus Modes Auto/Manual
Illumination for Blue LED
Shooting

Fixation Targets 9 internal fixation targets

Data Recording Timer

Image Sensor 5 Megapixels

Image Format JPEG, DICOM

Power Supply Rechargeable Ni-MH Battery



Optomed Oy, Hallituskatu 13-17 D, FI-90100 Oulu sales@optomed.com, **www.optomed.com**